



**DESIGNS** 

# Handcrafted Monograms by Shannon Roberts







# 80294-01 Handcrafted Upper Case A

 Size Inches:
 Size mm:
 Stitch Count:

 2.90 X 3.51 in.
 73.66 X 89.15 mm
 3745 St.




## 80294-02 Handcrafted Upper Case B

 Size Inches:
 Size mm:
 Stitch Count:

 2.48 X 3.41 in.
 62.99 X 86.61 mm
 4919 St.







# 80294-03 Handcrafted Upper Case C

 Size Inches:
 Size mm:
 Stitch Count:

 2.59 X 3.45 in.
 65.79 X 87.63 mm
 3661 St.




#### 80294-04 Handcrafted Upper Case D

Size Inches: Size mm: Stitch Count: 2.86 X 3.30 in. 72.64 X 83.82 mm 4849 St.








# 80294-05 Handcrafted Upper Case E

 Size Inches:
 Size mm:
 Stitch Count:

 2.55 X 3.12 in.
 64.77 X 79.25 mm
 4035 St.



## 80294-06 Handcrafted Upper Case F

 Size Inches:
 Size mm:
 Stitch Count:

 3.05 X 3.49 in.
 77.47 X 88.65 mm
 3711 St.








# 80294-07 Handcrafted Upper Case G

 Size Inches:
 Size mm:
 Stitch Count:

 2.10 X 3.51 in.
 53.34 X 89.15 mm
 3922 St.




# 80294-08 Handcrafted Upper Case H

 Size Inches:
 Size mm:
 Stitch Count:

 2.81 X 3.51 in.
 71.37 X 89.15 mm
 4713 St.








# 80294-09 Handcrafted Upper Case I

 Size Inches:
 Size mm:
 Stitch Count:

 2.55 X 3.48 in.
 64.77 X 88.39 mm
 3104 St.

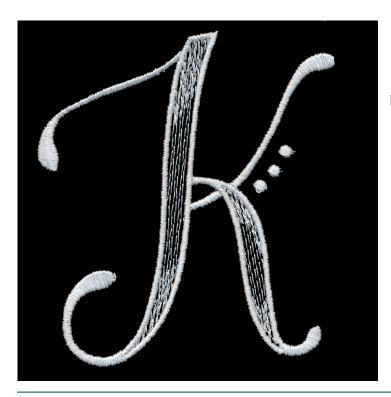


# 80294-10 Handcrafted Upper Case J

Size Inches: Size mm: Stitch Count: 2.24 X 3.51 in. 56.90 X 89.15 mm 3256 St.








# 80294-11 Handcrafted Upper Case K

 Size Inches:
 Size mm:
 Stitch Count:

 2.91 X 3.26 in.
 73.91 X 82.80 mm
 3985 St.



# 80294-12 Handcrafted Upper Case L

Size Inches: Size mm: Stitch Count: 2.36 X 3.26 in. 59.94 X 82.80 mm 3099 St.

1. Single Color Design.......0010








## 80294-13 Handcrafted Upper Case M

 Size Inches:
 Size mm:
 Stitch Count:

 3.34 X 3.25 in.
 84.84 X 82.55 mm
 4951 St.




# 80294-14 Handcrafted Upper Case N

Size Inches: Size mm: Stitch Count: 2.67 X 3.49 in. 67.82 X 88.65 mm 4277 St.








# 80294-15 Handcrafted Upper Case O

 Size Inches:
 Size mm:
 Stitch Count:

 2.64 X 3.45 in.
 67.06 X 87.63 mm
 4177 St.



# 80294-16 Handcrafted Upper Case P

Size Inches: Size mm: Stitch Count: 2.07 X 3.42 in. 52.58 X 86.87 mm 3910 St.








# 80294-17 Handcrafted Upper Case Q

 Size Inches:
 Size mm:
 Stitch Count:

 2.04 X 3.51 in.
 51.82 X 89.15 mm
 3705 St.




# 80294-18 Handcrafted Upper Case R

Size Inches: Size mm: Stitch Count: 2.46 X 3.50 in. 62.48 X 88.90 mm 4487 St.








# 80294-19 Handcrafted Upper Case S

 Size Inches:
 Size mm:
 Stitch Count:

 2.14 X 3.49 in.
 54.36 X 88.65 mm
 3978 St.




# 80294-20 Handcrafted Upper Case T

Size Inches: Size mm: Stitch Count: 2.97 X 3.41 in. 75.44 X 86.61 mm 3511 St.








# 80294-21 Handcrafted Upper Case U

 Size Inches:
 Size mm:
 Stitch Count:

 3.30 X 3.25 in.
 83.82 X 82.55 mm
 4527 St.

1. Single Color Design.......0010



# 80294-22 Handcrafted Upper Case V

 Size Inches:
 Size mm:
 Stitch Count:

 2.81 X 3.51 in.
 71.37 X 89.15 mm
 3076 St.








# 80294-23 Handcrafted Upper Case W

Size Inches:	Size mm:	Stitch Count:
3.30 X 3.02 in.	83.82 X 76.71 mm	4231 St.




## 80294-24 Handcrafted Upper Case X

Size Inches: Size mm: Stitch Count: 3.10 X 3.31 in. 78.74 X 84.07 mm 3583 St.







# 80294-25 Handcrafted Upper Case Y

 Size Inches:
 Size mm:
 Stitch Count:

 2.60 X 3.50 in.
 66.04 X 88.90 mm
 4540 St.

1. Single Color Design.......0010




# 80294-26 Handcrafted Upper Case Z

Size Inches: Size mm: Stitch Count: 2.82 X 3.41 in. 71.63 X 86.61 mm 4750 St.








#### 80294-27 Handcrafted Lower Case A

 Size Inches:
 Size mm:
 Stitch Count:

 1.99 X 1.42 in.
 50.55 X 36.07 mm
 2158 St.



#### 80294-28 Handcrafted Lower Case B

Size Inches: Size mm: Stitch Count: 2.06 X 2.77 in. 52.32 X 70.36 mm 3397 St.








#### 80294-29 Handcrafted Lower Case C

Size Inches: Size mm: Stitch Count: 1.37 X 1.95 in. 34.80 X 49.53 mm 1797 St.



#### 80294-30 Handcrafted Lower Case D

Size Inches: Size mm: Stitch Count: 2.15 X 2.65 in. 54.61 X 67.31 mm 3032 St.







#### 80294-31 Handcrafted Lower Case E

 Size Inches:
 Size mm:
 Stitch Count:

 1.38 X 1.52 in.
 35.05 X 38.61 mm
 1524 St.



#### 80294-32 Handcrafted Lower Case F

Size Inches: Size mm: Stitch Count: 1.95 X 2.70 in. 49.53 X 68.58 mm 2596 St.








#### 80294-33 Handcrafted Lower Case G

 Size Inches:
 Size mm:
 Stitch Count:

 1.89 X 2.70 in.
 48.01 X 68.58 mm
 2758 St.

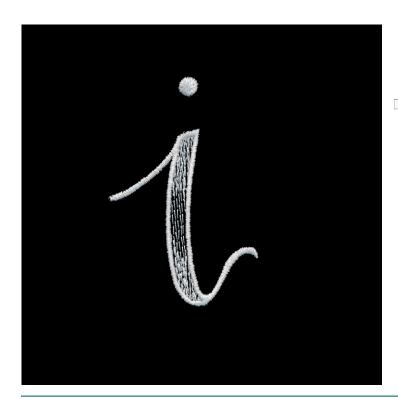


#### 80294-34 Handcrafted Lower Case H

Size Inches: Size mm: Stitch Count: 1.57 X 2.54 in. 39.88 X 64.52 mm 2423 St.








#### 80294-35 Handcrafted Lower Case I

 Size Inches:
 Size mm:
 Stitch Count:

 1.37 X 2.51 in.
 34.80 X 63.75 mm
 1515 St.




## 80294-36 Handcrafted Lower Case J

Size Inches: Size mm: Stitch Count: 1.72 X 2.66 in. 43.69 X 67.56 mm 1931 St.







#### 80294-37 Handcrafted Lower Case K

 Size Inches:
 Size mm:
 Stitch Count:

 1.62 X 2.74 in.
 41.15 X 69.60 mm
 3235 St.




#### 80294-38 Handcrafted Lower Case L

Size Inches: Size mm: Stitch Count: 1.70 X 2.52 in. 43.18 X 64.01 mm 1937 St.

1. Single Color Design......0010








#### 80294-39 Handcrafted Lower Case M

 Size Inches:
 Size mm:
 Stitch Count:

 2.10 X 1.73 in.
 53.34 X 43.94 mm
 2829 St.




#### 80294-40 Handcrafted Lower Case N

Size Inches: Size mm: Stitch Count: 1.74 X 1.72 in. 44.20 X 43.69 mm 2062 St.








#### 80294-41 Handcrafted Lower Case O

 Size Inches:
 Size mm:
 Stitch Count:

 1.49 X 1.74 in.
 37.85 X 44.20 mm
 1724 St.




#### 80294-42 Handcrafted Lower Case P

Size Inches: Size mm: Stitch Count: 1.73 X 2.28 in. 43.94 X 57.91 mm 2251 St.








## 80294-43 Handcrafted Lower Case Q

 Size Inches:
 Size mm:
 Stitch Count:

 1.50 X 2.20 in.
 38.10 X 55.88 mm
 2533 St.




#### 80294-44 Handcrafted Lower Case R

Size Inches: Size mm: Stitch Count: 1.13 X 1.75 in. 28.70 X 44.45 mm 1318 St.








#### 80294-45 Handcrafted Lower Case S

 Size Inches:
 Size mm:
 Stitch Count:

 1.62 X 2.01 in.
 41.15 X 51.05 mm
 1886 St.



#### 80294-46 Handcrafted Lower Case T

Size Inches: Size mm: Stitch Count: 1.84 X 2.21 in. 46.74 X 56.13 mm 1979 St.








#### 80294-47 Handcrafted Lower Case U

 Size Inches:
 Size mm:
 Stitch Count:

 1.75 X 1.72 in.
 44.45 X 43.69 mm
 2322 St.




#### 80294-48 Handcrafted Lower Case V

Size Inches: Size mm: Stitch Count: 1.53 X 2.01 in. 38.86 X 51.05 mm 1549 St.








#### 80294-49 Handcrafted Lower Case W

 Size Inches:
 Size mm:
 Stitch Count:

 1.99 X 2.02 in.
 50.55 X 51.31 mm
 2294 St.



#### 80294-50 Handcrafted Lower Case X

Size Inches: Size mm: Stitch Count: 1.79 X 2.01 in. 45.47 X 51.05 mm 1731 St.







#### 80294-51 Handcrafted Lower Case Y

 Size Inches:
 Size mm:
 Stitch Count:

 1.49 X 2.20 in.
 37.85 X 55.88 mm
 2395 St.



#### 80294-52 Handcrafted Lower Case Z

Size Inches: Size mm: Stitch Count: 1.82 X 2.49 in. 46.23 X 63.25 mm 2482 St.







#### 80294-53 Handcrafted Embellishment 1

 Size Inches:
 Size mm:
 Stitch Count:

 1.58 X 2.51 in.
 40.13 X 63.75 mm
 3452 St.




#### 80294-54 Handcrafted Embellishment 2

Size Inches: Size mm: Stitch Count: 2.13 X 3.01 in. 54.10 X 76.45 mm 4171 St.







#### 80294-55 Handcrafted Embellishment 3

Size mm: Size Inches: Stitch Count: 3.46 X 1.77 in. 87.88 X 44.96 mm 3723 St. 




#### 80294-56 Handcrafted Embellishment 4

Stitch Count: Size Inches: Size mm: 3.44 X 1.65 in. 87.38 X 41.91 mm 3364 St.








#### 80294-57 Handcrafted Embellishment 5

 Size Inches:
 Size mm:
 Stitch Count:

 3.92 X 1.81 in.
 99.57 X 45.97 mm
 4651 St.



#### 80294-58 Handcrafted Embellishment 6

Size Inches: Size mm: Stitch Count: 3.73 X 1.48 in. 94.74 X 37.59 mm 3413 St.








#### 80294-59 Handcrafted Embellishment 7

 Size Inches:
 Size mm:
 Stitch Count:

 2.99 X 2.14 in.
 75.95 X 54.36 mm
 4028 St.




# 80294-60 Handcrafted Single Letter Frame 1

 Size Inches:
 Size mm:
 Stitch Count:

 6.01 X 6.01 in.
 152.65 X 152.65 mm
 9182 St.








## 80294-61 Handcrafted Monogram Frame 1

Size Inches: Size mm: Stitch Count: 10.01 X 10.01 in. 254.25 X 254.25 mm 15143 St.




## 80294-62 Handcrafted Single Letter Frame 2

Size Inches: Size mm: Stitch Count: 6.98 X 6.98 in. 177.29 X 177.29 mm 21261 St.








## 80294-63 Handcrafted Monogram Frame 2

 Size Inches:
 Size mm:
 Stitch Count:

 10.01 X 10.01 in.
 254.25 X 254.25 mm
 30061 St.




## 80294-64 Handcrafted Single Letter Frame 3

 Size Inches:
 Size mm:
 Stitch Count:

 7.25 X 7.03 in.
 184.15 X 178.56 mm
 22375 St.








#### 80294-65 Handcrafted Monogram Frame 3

Size Inches: Size mm: Stitch Count: 10.01 X 9.69 in. 254.25 X 246.13 mm 30324 St.




## 80294-66 Handcrafted Single Letter Frame 4

 Size Inches:
 Size mm:
 Stitch Count:

 5.41 X 5.37 in.
 137.41 X 136.40 mm
 20094 St.








## 80294-67 Handcrafted Monogram Frame 4

Size Inches: Size mm: Stitch Count: 9.01 X 8.95 in. 229.85 X 227.33 mm 32413 St.




## 80294-68 Handcrafted Single Letter Frame 5

Size Inches: Size mm: Stitch Count: 5.85 X 5.85 in. 148.59 X 148.59 mm 13432 St.







## 80294-69 Handcrafted Monogram Frame 5

Size Inches: Size mm: Stitch Count: 8.01 X 8.01 in. 203.45 X 203.45 mm 17976 St.



## 80294-70 Handcrafted Single Letter Frame 6

Size Inches: Size mm: Stitch Count: 8.00 X 7.65 in. 203.20 X 194.31 mm 27071 St.







## 80294-71 Handcrafted Monogram Frame 6

 Size Inches:
 Size mm:
 Stitch Count:

 10.01 X 9.56 in.
 254.25 X 242.82 mm
 35292 St.



#### 80294-72 Act of Kindness

Size	Inches:	Size mm:	Stitch Count:
6.53	X 7.97 in.	165.86 X 202.44 mm	22615 St.
1.	Pink Letter	ring	2152
2.	Blue Letter	ring	4610
3. Light Blue Shading		4752	
4.	Purple Sha	ading	2810
5.	Light Purp	le Shading	2830
6.	White Lette	ering & Hearts	0010







# 80294-73 Be Silly

Size Inches:	Size mm:	Stitch Count:
8.00 X 8.62 in.	203.20 X 218.95 mm	34198 St.
1. White Lette	ering & Hearts	0010
2. Light Pink Lettering		2160
3. Dark Pink	Hearts & Swirls	2152



# 80294-74 Dream Big

Size Inches:	Size mm:	Stitch Count:
5.87 X 10.00 i	n. 149.10 X 254.00 mm	31935 St.
<b>1</b> . Hoop		4610
2. Hoop SI	hading	4752
3. Weave.		0010
4. Light Blu	ue Letter Shading	4752
•	ue Beads & Feather Shadin	
6. White L	etter Shading	0010
7. White F	eather Shading	0010
8. Pink Be	ads	2152
9. Dark Blu	ue Beads	4610







# 80294-75 Everything

Size Inc 7.43 X 8	Size mm: 188.72 X 227.33 mm	
	n Shading n Shading	
_	3	
-	Letter Shading ering	



#### 80294-76 The Future

Size In	ches:	Size mm:	Stitch Count:
8.00 X 9	).75 in.	203.20 X 247.65 n	nm 42510 St.
1. W	hite Lett	ering	0010
2. BI	ue Lette	ring	3331
<b>3</b> . G	ray Clou	d Shading	0111
4. Da	ark Blue	Ladder Shading	3622
<b>5</b> . Li	ght Blue	Ladder Shading	3331
6. W	hite Clou	ıd Shading	0010

# MATERIALS



# Stabilizer

- StabilStick Tearaway stabilizer
- OESD TearAway Tape

# Supplies

- 1 yard Black Kraft-Tex (18" x 36"), cut into 3 11" x 11" squares
- 1 yard Faux Leather (36" x 45")
- Batting 18" x 45"
- · Chalk marker
- Maxi hoop or larger
- Editing Software
- 505 Temporary Spray Adhesive (optional)

# **Isacord Thread Colors**

0010 Silky White

0111 Whale

2152 Heather Pink

2160 Iced Pink

2810 Orchid

2830 Wild Iris

3331 Cadet Blue

3622 Imperial Blue

4610 Deep Aqua

4752 Vintage Blue

5510 Emerald

5610 Bright Mint

# **Dandelion Wall Art**









# STEP 1

• Mark the center of each Kraft-Tex square using a chalk marker.



# STEP 2

• Hoop StabilStick TearAway stabilizer paper side up and score paper inside of hoop. Tear paper away to expose sticky side of stabilizer.



# STEP 3


• Position one Kraft-Tex square in center of hoop using marks and/or hoop template.





# STEP 4

In software, retrieve pattern 80294-75.
 Remove bottom flying dandelion pieces and words. Save as a different file name than original, i.e. 80294-75a.



# STEP 5

 While second file is still retrieved, remove top flying dandelion pieces. This will leave just the flower itself. Save as a different file name, i.e. 80294-75b.



# STEP 6

 On machine, retrieve original file and stitch on first square, changing colors as suggested. Remove from hoop. Trim stabilizer to size of Kraft-Tex square.





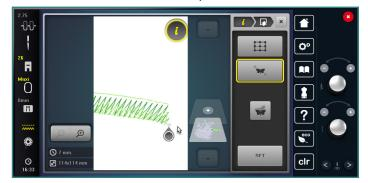
# STEP 7

• Repeat Steps 2 and 3. Stitch second design created in step 4 (80294-75a). Do not remove from hoop.




# STEP 8

• While second design is still in hoop and attached to machine, retrieve last design created in step 5 (80294-75b). Using the Pinpoint Placement option on the machine, touch below the stem on flower (to the right, if the design has been rotated to fit the hoop).



# STEP 9

- Using Stitch Width and Stitch Length knobs to move the hoop until the needle is over the same stitch on the design in the hoop. Click on the Set button. Close the Pinpoint Placement tool.
- Note When a design is opened, it automatically centers in the hoop. This design should stitch to the left side of the square in the same place it stitched in the first two designs.





# **STEP 10**

- Once the design is lined up in the correct position, remove the hoop from the machine and remove design from hoop.
   Trim stabilizer to size of Kraft-Tex square.
- Hoop another piece of StabilStick and center last Kraft-Tex square in hoop. Stitch last design that was positioned in Step 8. Remove from hoop and trim stabilizer to size of Kraft-Tex square.

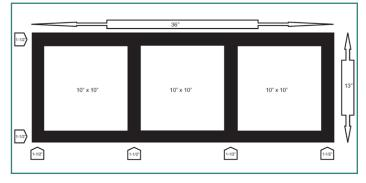


# **STEP 11**

• Cut the faux leather in half to create two pieces 18" x 45". Put one piece aside; it is the backing for the wall-hanging.

Trim the other piece as shown on the diagram. Cutting the squares from the inside areas

creates frames for the Kraft-Tex blocks.



# **STEP 12**

Tape design blocks to backside of frame created in step 12 using tearaway tape. See picture
of completed projects for order. Layer backing, batting and top together. Use a 505 spray, if
desired. Using a decorative sewing stitch, topstitch around the blocks. Work from the center

square out. Trim away the excess batting and backing. Edge stitch around outside edge of wall-hanging to finish. Hang and enjoy! Or, it may also be used as an inspirational table runner.

